

# **SERIES 68**



### SOLID POLYAMIDE 6 WHEELS SWIVEL TOP PLATE BRACKET TYPE "NL" WITH BRAKE

### Wheel description

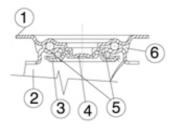


Tread: solid polyamide 6 wheels.

**Hub**: the hub is available with plain bearing, with roller bearing and with ball bearing.

### **Bracket description**

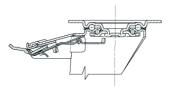
### Standard duty bracket type NL (max. carrying capacity 400 daN)



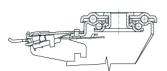
- 1) Plate: electrolytically galvanised steel plate
- 2) Fork: electrolytically galvanised steel plate
- 3) Ball Racing Ring: electrolytically galvanised steel plate
- 4) King Pin: incorporated in top plate and cold riveted
- 5) Swivel actions: double ring of greased balls
- 6) **Dust seal**: orange polyethylene **Finishing**: electrolytic galvanisation

Fitting: top plate

### **Brake description**



# Diameters 80-150 mm



Diameters 150-200 mm

#### Front-locking brake

This brake fully locks wheel and castor rotation.

Thanks to its optimised dimensions and fold-away pedal, the brake is easy to engage and extremely compact.

The hardened carbon steel spring has very high corrosion resistance.

 $\underline{www.tellurerota.com} - \underline{www.laruotagiusta.it} - \underline{www.therightwheel.com}$