## AG34/44 Series

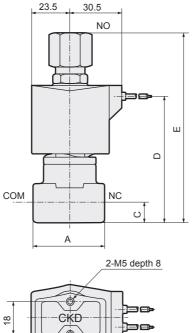
Dimensions: AG44 Series



Grommet lead wire type AG44-02/03-1/3/4

EXA

**FWD** 



<Information>

Rc1/4 (02)

Rc3/8 (03)

38

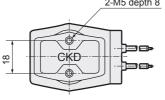
⊕ i ⊕

В

As the JIS symbol flow shows, this is dedicated for NC port pressurization. Pressurization from other ports is not possible.

When not energized:  $NO \rightarrow COM$ When energized  $:\mathsf{COM}\to\mathsf{NC}$ 

Note 1: The dimensions are same for port sizes of G and NPT threads.



\* Lead wire length 300 mm

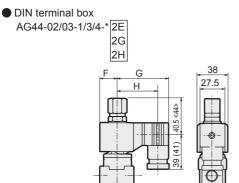
Model no.	Α	В	С	D	E
AG44-02-1 to 4	36	28	11	68	99.5
AG44-03-1 to 4	40	28	12	71	106

HNB/G USB/G FAB/G FGB/G FVB FWB/G FHB FLB AB AG AP/ AD APK/ ADK For dry air Explosion proof HVB/ HVL S∜B/ NAB LAD/ NAD Related components for water NP/NAP/ NVP CHB/G MXB/G Others Valve Dust collecting CVE/ CVSE CCH, CPE/D Medical analysis Gas combustion Automatic watering Custom order product Ending

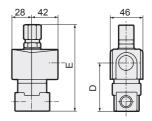
## Optional dimensions: AG44 Series



\* Refer to the grommet lead wire type dimensions on the left page for common dimensions.



● Open frame lead wire type AG44-02/03-1/3/4-\* 3A 4A 5A



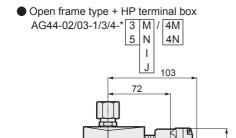
Dimensions shown in < > are for Rc3/8. Dimensions shown in ( ) are for G1/2.

Voltage	F	G	Н
AC	23.5	65.5	54 (53.5)
DC	23.5	66	54.5 (54)

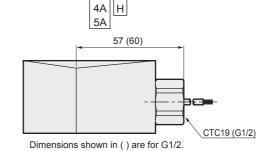
 Model no.
 D
 E

 AG44-02-1 to 4-\*□A
 52.0
 99.5

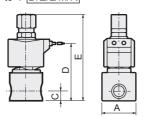
 AG44-03-1 to 4-\*□A
 55.0
 106



● Open frame type + conduit AG44-02/03-1/3/4-\* 3A G

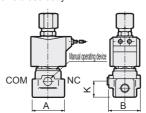


 Stainless steel body + grommet lead wire type AG44-02/03-1 to 4-D/E/L/M/R



■ Manual operating device (locking) AG44-02/03-1 to 4-\*\*\* A

The figure shows brass body.

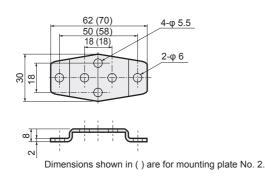


Model no.	Α	В	K
AG44-02-1 to 4-***A	36 (φ 37.5)	38	19.5
AG44-03-1 to 4-***A	40 (φ 45.0)	40	22.5

Dimensions shown in ( ) are for stainless steel body.

Model no.	Α	С	D	E
AG44-02-1 to 4-*	φ 37.5	11	68	99.5
AG44-03-1 to 4-*	φ 45	12	71	106

● Mounting plate AG44-02/03-1 to 4-\*\*\* B



Code	Applicable model
Mounting plate No.1 GE-100106	● AG44-02/03-1 to 4 Series ● Stainless steel body AG44-02-1 to 4-D/E/L/M/R
Mounting plate No.2 GE-100159	● Stainless steel body AG44-03-1 to 4-D/E/L/M/R

EXA

FWD

HNB/G

USB/G

FAB/G

FGB/G

FVB

FWB/G

FHB

FLB

AB

AG

AP/ AD/

For dry air

Explosion proof

HVB/
HVL

S∜B/ NAB

> AD/ VAD

components for water

CHB/G

MXB/G

Others Valve

Dust collecting

CVE/ CVSE

CCH, CPE/D

Medical analysis

Gas combustion

Automatic watering

Custom order

product