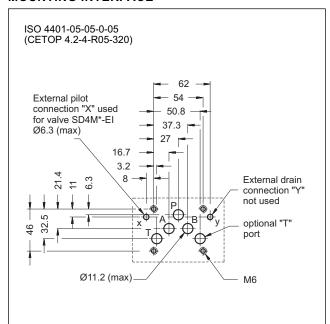




#### **MOUNTING INTERFACE**



The internal pilot version of the valve can be installed either on the ISO 4401-05 (CETOP 05) type or ISO 4401-05-05-0-94 (R05) type of mounting interface (ports X and Y of the latter version are not to be used).

### SD4M

# DIRECT OPERATED SEQUENCE VALVE

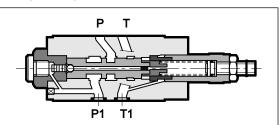
**SERIES 50** 

## MODULAR VERSION ISO 4401-05 (CETOP 05)

**p** max **320** bar

**Q** max (see table of performances)

#### **OPERATING PRINCIPLE**



 The SD4M valve is a direct operated sequence valve of the spool type, made as a modular version with a mounting surface according to the ISO 4401 (CETOP RP 121H) standards.

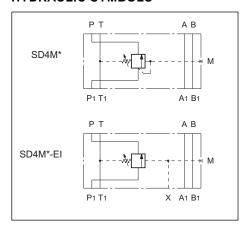
It is normally used to drive two or more actuators in succession. In the rest position, it is normally closed and, on one side, the spool is subjected to the push of a small piston on which the line (P1) pressure acts and, on the other side, to the adjustment spring. When the pressure in line P1 reaches the calibrated value of the spring, the valve opens and allows passage of the fluid in the controlled line (P). The valve stays open until the pressure in the circuit drops below the set calibration value.

- Made in two versions, with internal or external piloting. The piloting port "X" is according to the CETOP 4.2-4-R05 mounting interface for the latter version.
- It can be assembled quickly without use of pipes under the ISO 4401-05 (CETOP 05) directional solenoid valves.
- It is normally supplied with a countersunk hex adjustment screw, locking nut and maximum adjustment travel limiting device.

#### PERFORMANCES (measured with mineral oil of viscosity 36 cSt at 50°C)

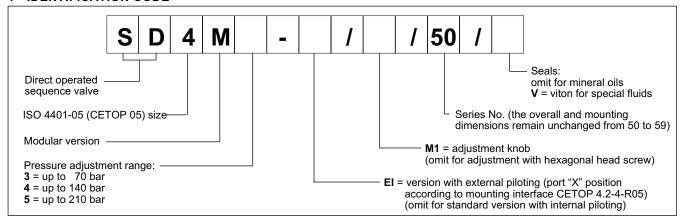
Maximum operating pressure maximum pressure on port T	bar	320 10
Maximum flow rate in the controlled lines Maximum flow rate in the free lines	l/min	80 100
Ambient temperature range	°C	-20 / +50
Fluid temperature range	°C	-20 / +80
Fluid viscosity range	cSt	10 ÷ 400
Fluid contamination degree	According to ISO 4406:1999 class 20/18/15	
Recommended viscosity	cSt	25
Mass:	kg	2,7

#### **HYDRAULIC SYMBOLS**

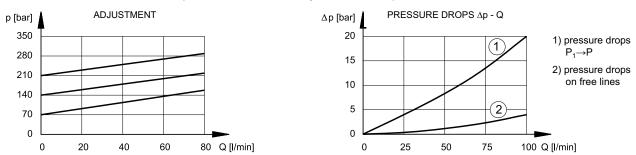


63 300/110 ED 1/2

#### 1 - IDENTIFICATION CODE



#### 2 - CHARACTERISTIC CURVES (values obtained with viscosity of 36 cSt at 50°C)



#### 3 - HYDRAULIC FLUIDS

Use mineral oil-based hydraulic fluids HL or HM type, according to ISO 6743-4. For these fluids, use NBR seals. For fluids HFDR type (phosphate esters) use FPM seals (code V). For the use of other kinds of fluid such as HFA, HFB, HFC, please consult our technical department. Using fluids at temperatures higher than 80 °C causes a faster degradation of the fluid and of the seals characteristics. The fluid must be preserved in its physical and chemical characteristics.

#### 4 - OVERALL AND MOUNTING DIMENSIONS

