

Advantages & Draw backs of an Online Configuration

> Heiko Schmidt Head of Engineering **Business Unit Medium Speed** SBU Marine & Engines

MAN Diesel & Turbo SE





2011

"Engineering the Future – since 1758"

09.02.2011

MAN Group Corporate Structure



MAN SE

Business

Commercial Vehicles

Power Engineering

Company

MAN Nutzfahrzeuge

Revenues '09: 6.4 bn€



MAN Latin America

Revenues '09: 1.4 bn€*



MAN Diesel & Turbo

Revenues '09: 3,8 bn€



RENK (76,6%)



Investments

Sinotruk (25,0% +1 Share), **Scania** (17,4%**)

* April-December 2009

** Voting Rights

Product Range - MAN Diesel & Turbo

by Strategic Business Unit



< 4 >

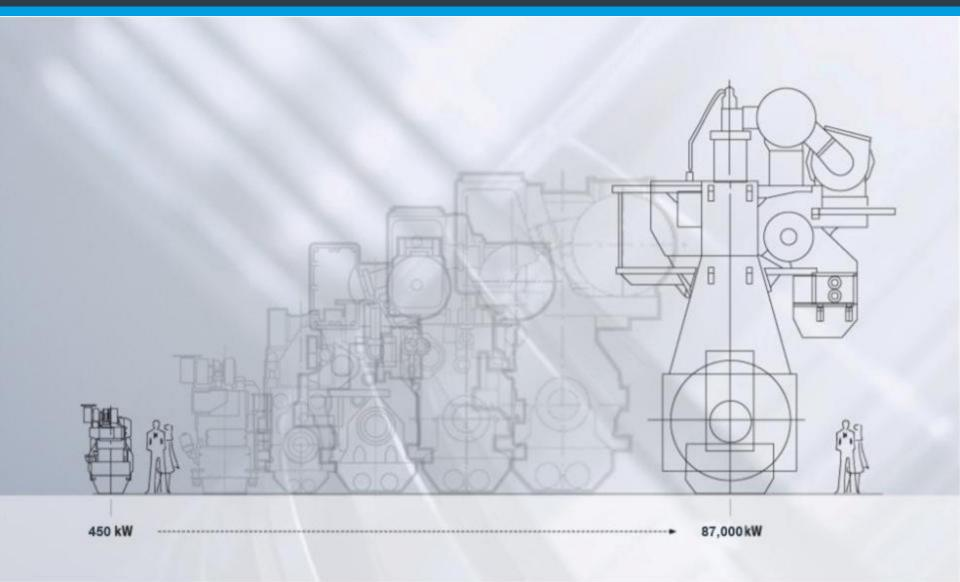


MAN Diesel & Turbo MAN Diesel Engine Viewer © MAN Diesel & Turbo 09.02.2011

Areas of activity







MAN Diesel Engine Viewer Agenda



MAN Engine Viewer

Functions and purpose

Viewer since 2003 (MDT)

Assets and drawbacks

Viewer new generation (MDT/Cadenas)

Assets and drawbacks

Viewer next generation

Scope and demands



MAN Diesel Engine Viewer Agenda



MAN Engine Viewer

Functions and purpose

Viewer since 2003 (MDT)

Assets and drawbacks

Viewer new generation (MDT/Cadenas)

Assets and drawbacks

Viewer next generation

Scope and demands



Products

Engines & Marine Systems



< 8 >

- 2-stroke and 4-stroke engines for marine applications
- Output range from 450 kW to 87,000 kW (Low Speed)
- Gensets from 450 kW to 11,200 kW
- Fuels: diesel, bio-fuels, heavy-fuel oil, gas/dual fuel
- Complete propulsion packages
- Axial and radial turbochargers for 2-stroke and 4-stroke engines, injection systems




Areas of activity

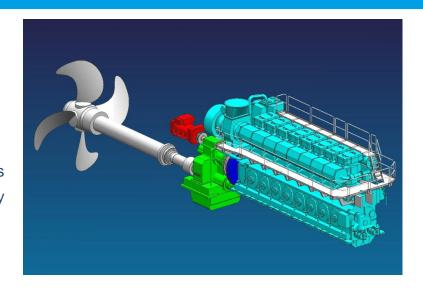
Marine Systems Engineering

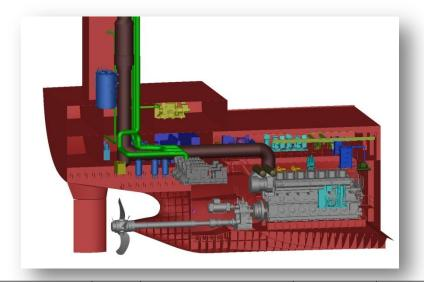


<9>




MAN Diesel & Turbo





MAN Diesel Engineering Service

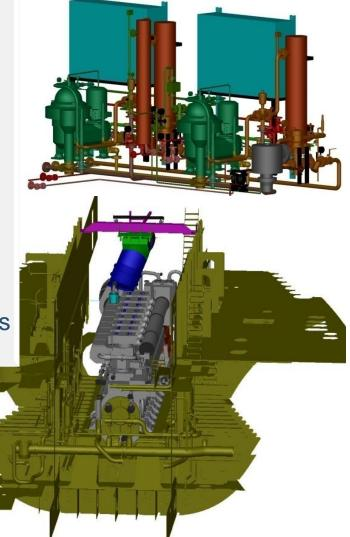




Yards and Ship designer ask for 3D light weight shape models for engines, gensets, propulsion trains and equipment

needed

for rapid prototype design of engine room arrangements



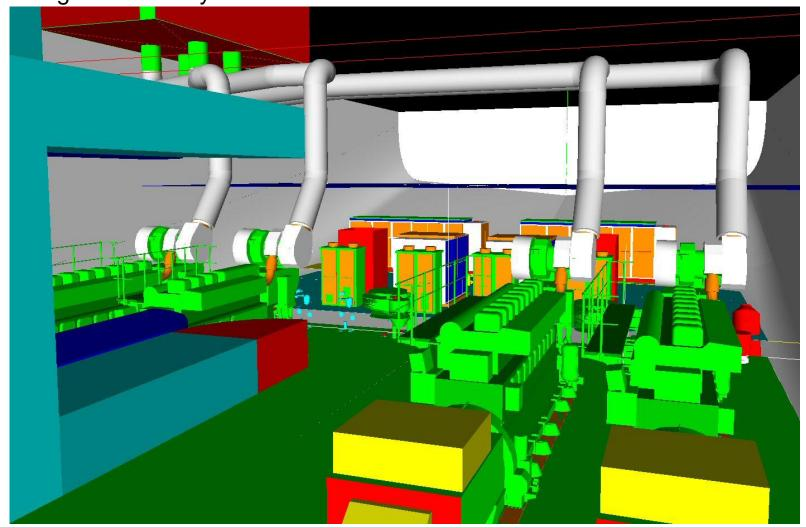
MAN Diesel Engine Viewer MAN Diesel & Turbo

MAN Diesel Engine Viewer Engine room study



< 11 >

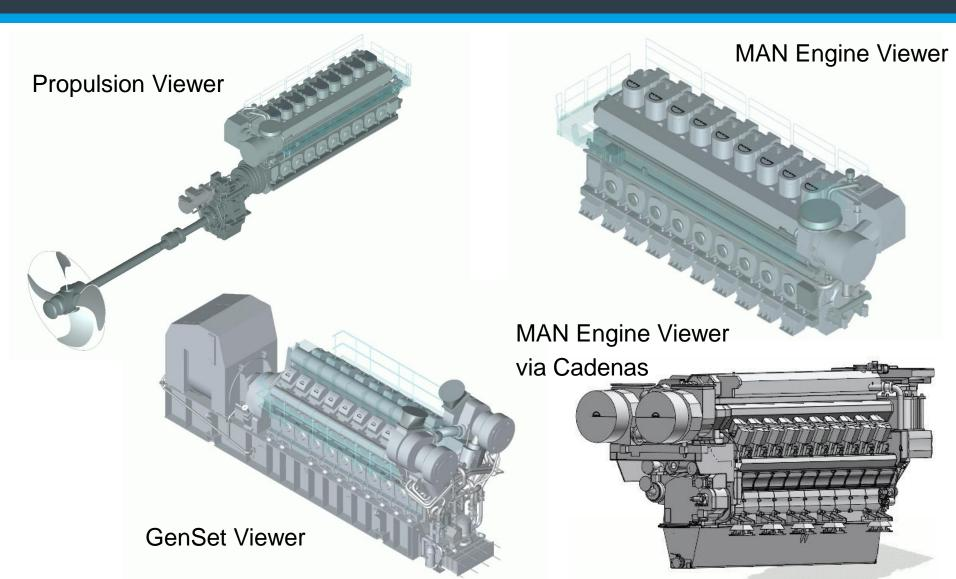
Arrangement: Study diesel-electric drive for a 1100TEU container vessel



MAN Diesel & Turbo MAN Diesel Engine Viewer © MAN Diesel & Turbo 09.02.2011

MAN 3D Viewer family of MDT





000

MAN Diesel Engine Viewer Agenda



MAN Engine Viewer

Functions and purpose

Viewer since 2003 (MDT)

Assets and drawbacks

Viewer new generation (MDT/Cadenas)

Assets and drawbacks

Viewer next generation

Scope and demands



< 13 >







MAN Diesel Engine Viewer

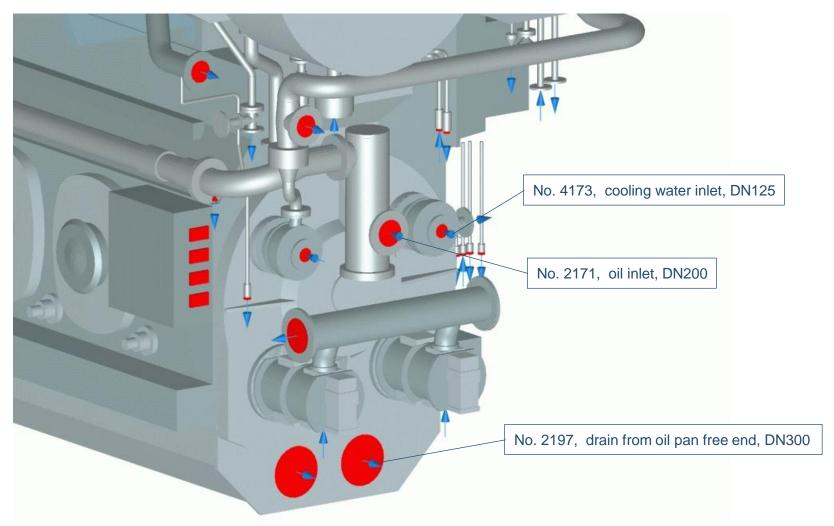
09.02.2011

MAN Diesel Engine Viewer MAN Engine Viewer



< 15 >

Engine nozzle-information

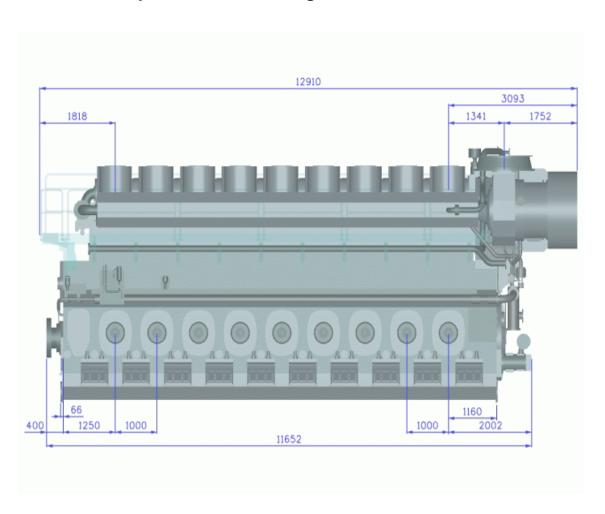


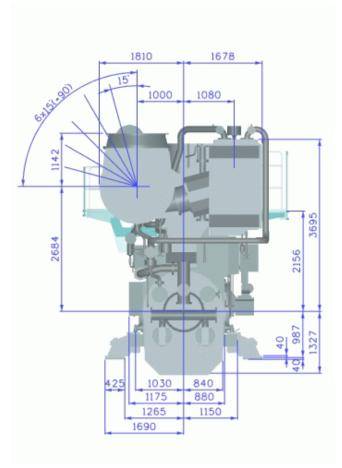
MAN Diesel Engine Viewer © MAN Diesel & Turbo 09.02.2011

MAN Diesel Engine Viewer Drawings



Preliminary outline drawing

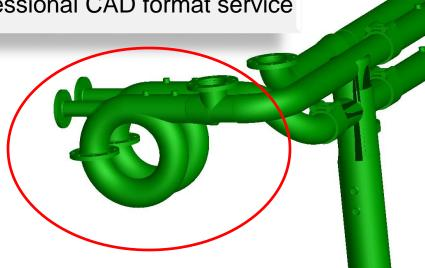


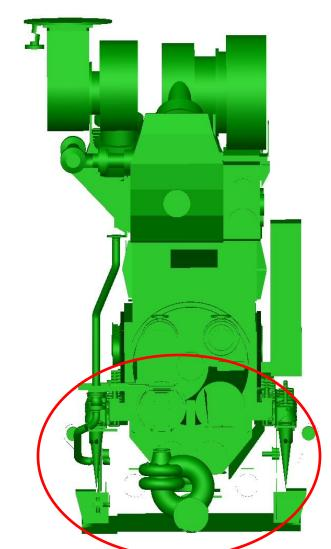


MAN Diesel Engine Viewer Drawbacks



- Excessive efforts for modelling and pre configuration
- Selective predefined configs only
- Import problems for other CAD
- File size after conversion
- Only few neutral formats reliable
- No native formats for ship design
- No professional CAD format service





Experience



Experience with neutral CAD formats

MAN Diesel & Turbo can only focus on a small no of neutral export formats

Model validation of converted CAD formats within MAN IT Environment not affordable

Experience regarding quality of conversion and import within customer environment sporadically

Customers demand

Full range of engine application portfolio for fast download (24/7)

Small size of 3D light shape models as native customer specific format

Validated and reliable 3D models for arrangement pre studies (self configuration) and detailed plant engineering (certified by supplier)

MAN Diesel Engine Viewer Agenda



MAN Engine Viewer

Functions and purpose

Viewer since 2003 (MDT)

Assets and drawbacks

Viewer new generation (MDT/Cadenas)

Assets and drawbacks

Viewer next generation

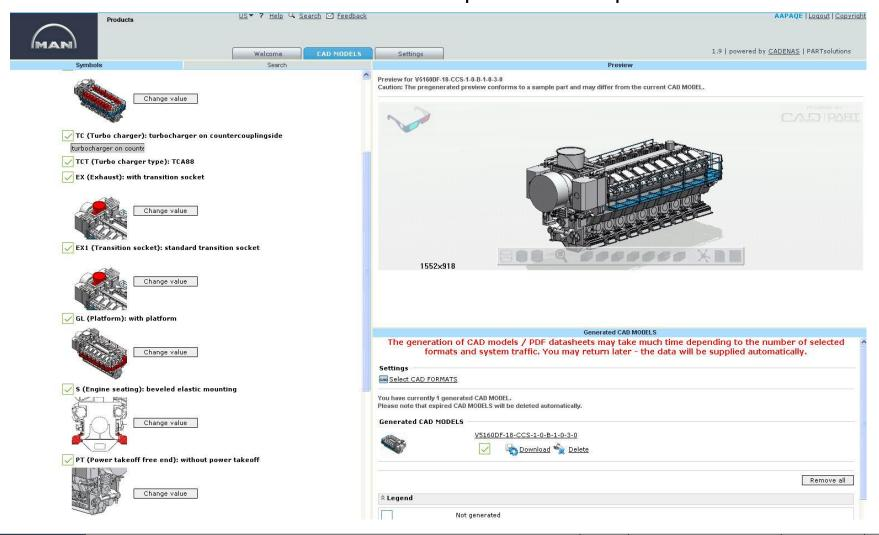
Scope and demands



MAN Diesel Engine Viewer MAN 3D Viewer with Cadenas technology



Online GUI with Cadenas PARTSolution – adopted to MDT specification



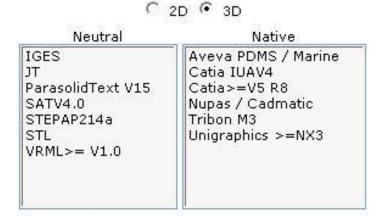
○ ○ ● © MAN Diesel & Turbo | 09.02.2011 | < 20 >




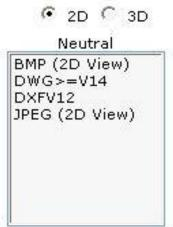


- All configuration variants ready for download
- Reasonable effort for modelling
- No MAN effort for pre configuration
- Almost all neutral formats available
- Native formats for shipyards CAD
- Compressed file size in CAD
- Professional CAD format service (Cadenas)









🗸 Send CAD MODEL via e-mail 🔀



MAN Diesel Engine Viewer MDT 3D Engine Viewer Partsolution / Cadenas



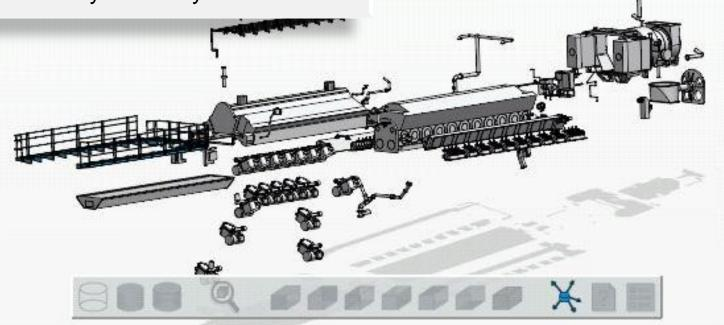
< 22 >

Drawbacks

MAN Diesel & Turbo

- Long run time for online conversion
- GUI for CAD professionals
- To complex for quick selection
- Extended requirements for server performance

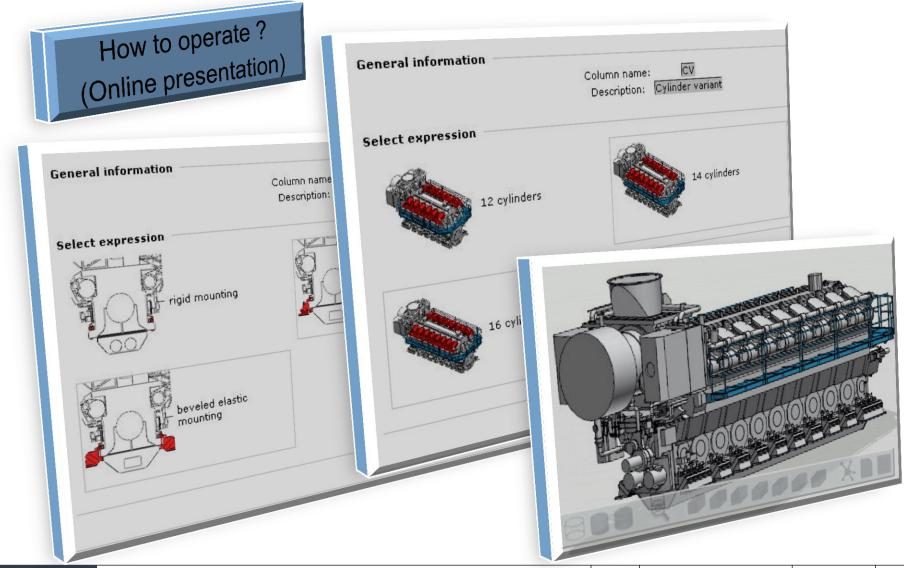
Modelling in Cadenas system only



MAN Diesel Engine Viewer © MAN Diesel & Turbo 09.02.2011







MAN Diesel Engine Viewer

3D Format service via Cadenas



Neutral 3D formats

MAN CAD-System Pro/E

Native 3D formats

STEP AP214

ACIS SAT 4.0

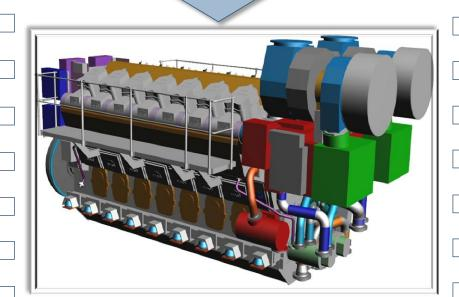
IGES

VRML

STL

3D-PDF

JT



Tribon

Unigraphic

Catia

PDMS

Autocad

Cadmatic

Intergraph

Assets neutral formats:

- Direct model conversion from own CAD system
- Usable for different purposes
- Easy viewing

MAN Diesel & Turbo



Drawing exportDWG / DXF

Assets native formats:

© MAN Diesel & Turbo

- Compact file sizes
- Tested interfaces
- Full functionality in target CAD system

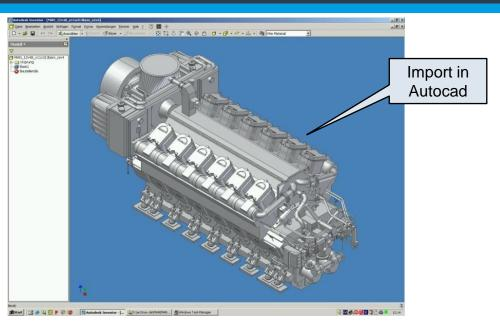
MAN Diesel Engine Viewer

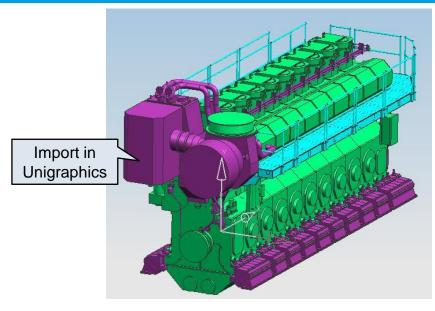
< 24 >







< 25 >









 $\bigcirc \bigcirc \bigcirc$ © MAN Diesel & Turbo 09.02.2011

MAN Diesel & Turbo

MAN Diesel Engine Viewer Agenda



MAN Engine Viewer

Functions and purpose

Viewer since 2003 (MDT)

Assets and drawbacks

Viewer new generation (MDT/Cadenas)

Assets and drawbacks

Viewer next generation

Scope and demands





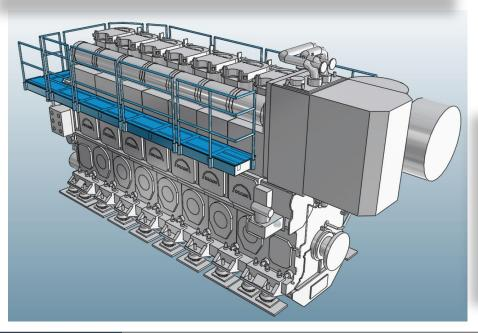


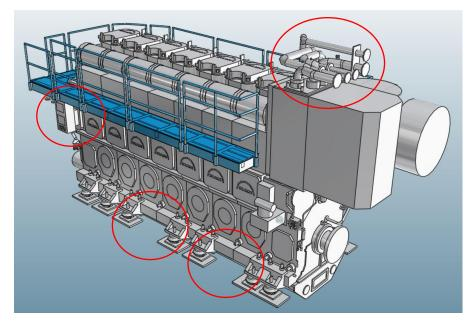
< 27 >

Project handled with: FSG Germany

Standard configuration for prototyping and arrangement studies:

 Selection and download from Online MAN Engine Viewer by Yard





Order specific design for detailed engine room arrangement:

 Selected Engine Viewer model adapted by MAN engineering service to order specific requirements

MAN Diesel Engine Viewer © MAN Diesel & Turbo 09.02.2011

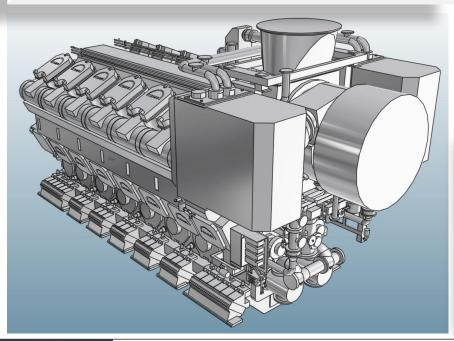


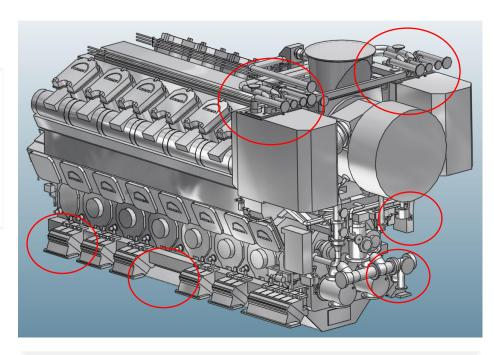


Project handled with: Daewoo Korea

Standard configuration for prototyping and arrangement studies:

 Selection and download from Online MAN Engine Viewer by Yard





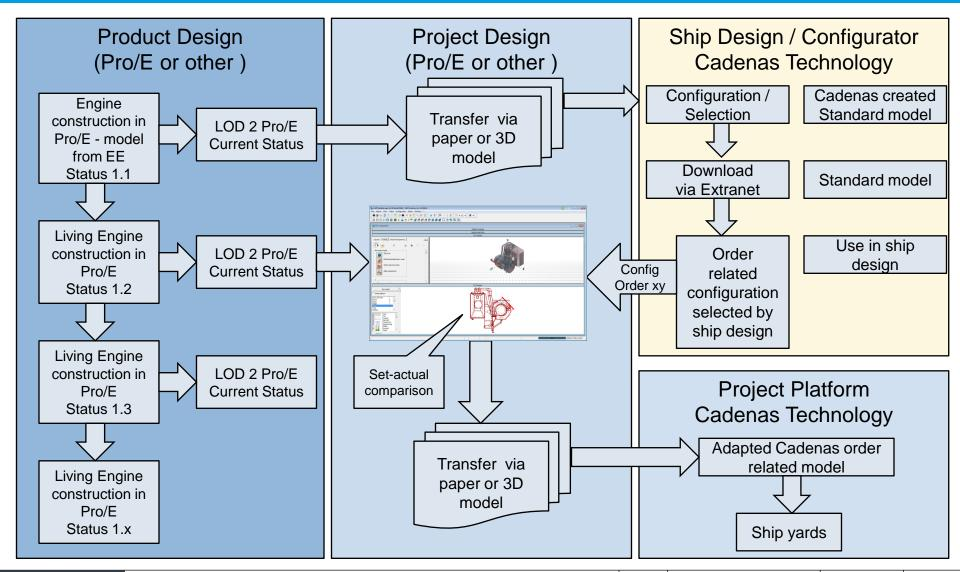
Order specific design for detailed engine room arrangement:

 Selected Engine Viewer model adapted by MAN engineering service to order specific requirements

○ ○ ● © MAN Diesel & Turbo

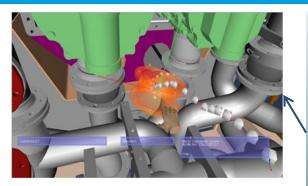
Workflow CAD data transfer



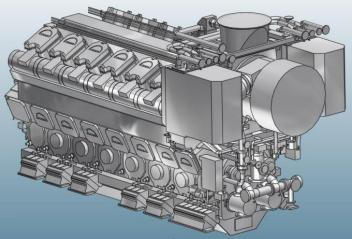


Models of the future





Virtual reality




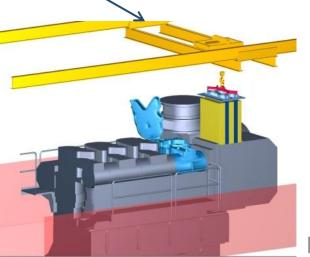
Engine-specific data: Material information Safety instructions Classification regulations Maintenance regulations **Training**



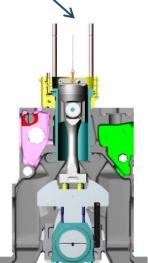


Ergonomic studies





Removal simulation



Work cards

MAN Diesel & Turbo **MAN Diesel Engine Viewer** © MAN Diesel & Turbo



